International Advanced Research Journal in Science, Engineering and Technology

Conducting Polymers: Synthesis, Properties and **Applications**

Ravindra Kumar¹, Satyendra Singh², B C Yadav³

Research Scholar, Department of Applied Physics, School for Physical Sciences, Babasaheb Bhimrao Ambedkar University, Lucknow, U.P., India¹ Assistant Professor, KNPG Government College, Gyanpur Sant Ravi Das Nagar, Bhadohi, U.P., India² Associate Professor, Department of Applied Physics, School for Physical Sciences,

Abstract: Conducting polymers (CPs) have drawn significant interest of researchers for more than 30 years because of their economical importance, superior stability, lighter weight, better workability, resistance to corrosion and satisfactory electrical conductivity. Some of the applications of CPs include: rechargeable batteries, electrochromic display devices, light reflecting or light transmitting appliances for optical information, sensors and storage for glare reduction systems and smart windows in automobiles and buildings, polymeric light emitting diodes (PLEDs), photovoltaic devices, transistors, electromagnetic shielding against electro-magnetic interferences (EMI) and printed electronic circuits.

Babasaheb Bhimrao Ambedkar University, Lucknow, U.P., India³

Keywords: CPs, EMI shielding, Properties, Applications, Polyaniline, sensors.

I. INTRODUCTION

metallic cables are covered in plastic to shield them. poly(p-phenylenevinylene) conducting polymers, charge polymers, ionically conducting polymers and conductively filled polymers. The conductively filled polymers were first made in 1930 for the prevention of corona discharge. The invention of new substances with outstanding properties often leads to latest technology. A key invention in the growth of the CPs was the discovery in 1960 that the inorganic polymer polysulfur nitride is a metal.[1] The ambient temperature conductivity of polysulfur nitride is of the order of 10^3 (Ω .cm)⁻¹. These innovations were of meticulous importance because they proved the existence of highly CPs and encouraged the massive amount of work required to produce other polymeric conductors. Electrically CPs emerge to be a principle candidates for several applications as many of their characteristics outwit problems common with traditional Random Access memory including corrosion, weight, matrix incongruity and ecological integrity. In addition to being corrosion resistant and light weight, several important properties of CPs may be customized for different applications. The study of CPs has generated entirely new scientific concepts as well as the potential for new technologies. The importance of CPs is exemplified by the Nobel Prize award in Chemistry in 2000 to MacDiarmid, Shirakawa and Heeger for the invention and development of CPs.[2-4] Because of their extraordinary properties such as electrical characteristics, reversible doping-dedoping procedure, controllable chemical and electrochemical properties and simple processibility, a variety of CPs e.g., polyacetylene (PA), Polyaniline (PANI), polypyrrole

Polymers are the insulating materials. For example; (PPY), poly(phenylene)s (PPs), Poly(p-phenylene) (PPP), (PPV), poly(3,4-ethylene However, there are four major classes of semiconducting dioxythiophene) (PEDOT), polyfuran (PF) and other polymers that have been developed so far which include polythiophene (PTh) derivatives, etc, have drawn special transfer interest in the field of nanoscience and nanotechnology.[5-7]

A. Polyacetylene

In the mid 1970s, PA was accidentally fabricated by accident by Shirakawa, the first polymer capable of conducting electricity.[4] It is an organic polymer with the repeating unit $(C_2H_2)_n$. The invention of highly conducting PA led to a rapid squirt in research motion directed towards the discovery of new CPs. The high electrical conductivity discovered for these polymers lead to deep the compounds in microelectronics. The discovery by Alan MacDiarmid and Alan Heeger would discover an enhancement in the electrical conductivity of 12 orders by oxidative doping, fast reverberated around the polymer and a demanding search for other CPs almost immediately followed.[5] In 1976, Alan MacDiarmid et al reported that conductivity of PA was amplified by 6 orders of magnitude when mixed with iodine is the result of charge carriers. Additionally, it was revealed that altering the level of doping yielded polymers revealing broad range of electrical properties, from insulator to metal. PA itself is too unstable to be of any practical value, its structure comprises the heart of all conjugated CPs.

Little had suggested that accurately substituted PA molecule would show superconductivity at ambient temperature.[8] Hatano et al are the first to state the electrical conductivity of the order of 10⁵ S/cm for trans PA sample.[9] Polydiacetylene are prepared by the topochemical polymerization of diacetylenes.



B. Poly (thiophene)s

PTh is an important CP that manufacture the environmentally and thermally stable materials and useful as electrical supercapacitor, non-linear optics, PLEDs, eletrochromics, photoresists, antistatic coatings, sensors, batteries, electromagnet shielding materials, solar cells, memory devices, transistors and imaging materials. A new PTh derivative was developed by two scientists at the Bayer AG research laboratories in Germany in 1980.[10] An influence on the chemical and physical properties of the polymeric manufactured product has not only caused by heteroatom but the preparation process of required monomer has taken in account. PTh similar to numerous other linear polyaromatic compounds is insoluble in organic solvents.[11] Schopf published a comprehensive review of the literature .[12] Roncali reported the electrochemical synthesis in 1992 [13] and demonstrated the electronic properties of substituted PTh in 1997.[14] McCullough's review concentrated conventional synthesis method for developing conducting PTh.[15] Reddinger and Reynolds focused on general review of CPs in 1999.[16] Conjugated-polymer-based examined in chemical sensors were 2000 McQuade.[17] These reviews are outstanding guides to emphasize the primary PTh literature since 1990.

C. Polyaniline

PANI is a CP of the semi-flexible rod polymer family. Among all the above classes PANI is of much importance worldwide because of its unique properties. PANI was first explained in the mid-19th century by Henry Lethe by who studied the electrochemical and chemical oxidation products of aniline in acidic media.[18] Lee et al investigated the effect of the electrode material on the electrical-switching type of a non-volatile resistivememory apparatus based on an active poly(o-anthranilic acid) thin film.[19] They found that bottom-electrode material is responsible for the switching characteristics of the active polymer layer. Athawale et al studied PANI and its substituted derivatives as methanol, ethanol, propanol, butanol and heptanol sensors.[20] Author found that the PANI exhibits good responses for ethanol. Misra et al synthesized the high quality doped PANI thin films using vacuum deposition technique has been found to be appropriate for detection of CO.[21] Crawley investigated the fabrication and operation of a PANI/CuCl₂ as a hydrogen sulphide sensor.[22] Banerjee reported the fabrication of PANI nanofiber reinforced nanocomposite crystal microbalance sensor as HCl sensor.[23] The author found rapid detection of HCl at low concentration in natural water systems. Subsequently, DeSurville reported high conductivity in a PANI by electrochemical polymerization.[24] Likewise in 1980, Diaz and Logan synthesized electroactive films of PANI that can serve as electrodes.[25]

D. Polypyrrole

PPy is a type of organic polymer formed by polymerization of pyrrole. It was shown to be a CP in 1968. Among the numerous CPs, PPy has been widely studied, which is due to its ease of preparation, superior

redox properties [26], stabilized oxidized form, capacity to give towering conductivity [27], water soluble, commercially accessible and valuable electrical and optical properties. Pyrrole blacks have been known for a century when they were initially obtained as powders by chemical polymerization of pyrrole. These mysterious polymers have not been characterized in huge detail though they are known to be polymers of pyrrole where the bonding is mainly via α,α' carbons. Weiss and coworkers [28] explained the pyrolysis of tetraiodopyrrole to fabricate surprisingly conductive materials in 1963. In 1979, an improved electrochemical technique was used to synthesize free standing films with adequately good mechanical properties to study this system as a CP.[29]

Dall'Olio et al synthesized PPY by oxidation of pyrrole in sulfuric acid as a black powder with room temperature conductivity of 8 Scm⁻¹.[30] The work of Dall'Olio was then extended by workers at IBM who explained that films of this polymer can be achieved by electrochemical polymerization.[31] The conductivity of these films when cycled electrochemically varies from 100-200 S cm⁻¹ between a conducting state and an insulating state.[32]

E. Poly (3,4-ethylenedioxythiophene)

PEDOT a CP based on 3,4-ethylene thiophene monomer. Advantages of PEDOT are optical transparency in thin, oxidized films, very high stability and reasonable band gap and low redox potential.[33] It can be used in lots of different applications such as antistatic coating of polymers and glass, high conductive shell, organic light emitting diode displays, nano-fiber electrodes for unit stimulation, solar cells, cathode material in electrolytic capacitors, printing wiring panels, textile fibers with colour varying properties, transparent electrodes for thick-film electroluminescence, source gate and drain in the quickly developing organic semiconductors field [34-36], A vanadium pentoxide nanofiber used to synthesize PEDOT by nanofiber seeding method. 3,4-ethylene dioxyl thiophene is added in an aqueous solution of camphor sulfonic acid and vanadium pentoxide nanofiber sol-gel and ammonium persulfate is used to initiate the polymerization.[37] Preparation of alkyl-substituted EDT derivatives EDT-C1, EDT-C6, and EDT-C10 is reported by Heywang and Jonas in 1992.[38]

F. Poly (phenylene vinylene)s

diamagnetic substance, of electroluminescence and has extremely low electrical conductivity of the order of 10⁻¹³ S/cm having structure which is intermediate between that of PA and PP.[39] Oriented PPV is highly crystalline, mechanically strong and environmental stable. The electrical conductivity enhances upon doping with iodine, ferric chloride, alkali metals or acids but with less stability. Generally, unsubstituted unaligned PPV shows reasonable conductivity with doping ranging from 10⁻³-100 S/cm synthesized via the popular Gilch route. The emissive layer of first PLED is prepared using PPV in 1990.[40] Although PPV-based devices have poor absorption and



photo degradation and PPV derivatives cover many mobility of a polarons along the PA chain can be high and applications in research cells.[41]

G. Polyphenylene and Polyparaphenylene

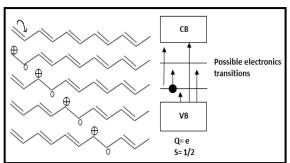
PPP is the precursor to a CP of the rigid-rod polymer host family made of repeating p-phenylene units and dopant. In 1980, PPP was doped to attain the conductivity comparable to PA.[42] This is the first case of the nonacetylenic hydrocarbon polymer that can be doped with electron acceptor or an electron donor to offer conducting properties. Ballard et al synthesized PPP via derivations of cis-dihydrocatechol achieved from bacterial fermentation using benzene as transformation substrate in a homo polymerization way.[43] Extremely high crystalline PPP films have also been synthesized by electrochemical oxidation from benzene/ 96% H₂SO₄ solution.

II. STRUCTURES, ENERGY BAND GAP AND **CONDUCTIVITIES OF CPS**

Polymer	Discovery	Structure	Energy band gap (eX)	Conductivity (S/cm)
Polythiophene	1981	$\langle \rangle \rangle$	2.1	10 - 103
Polyac <mark>e</mark> tylene	1977	TT	1.5	10 ³ - 1.7x10 ⁵
Polyaniline	1980	0-01	32	30 - 200
Polypymole	1979	100	3.1	10 ² - 7.5x10 ³
Poly(3,4-ethylene- dioxythiophene)	1980	(p ⁴)	1.1	300
Poly(p-phenylene vinylene)	1979		2.5	3 – 5x10 ³
Polyphenylene and(polyparaphenylene)	1979	$\{\bigcirc\}$	3.0	10 ² - 10 ³

III. CONDUCTION MECHANISM OF CPS

A. Conduction mechanism of PA



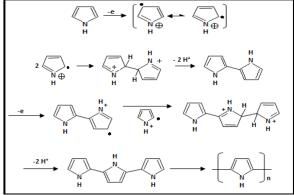
Scheme 1 Conduction mechanism of PA

The conduction mechanism of PA is shown in scheme 1. The radical cation (also known as polaron) is localized, partly because of Coulomb attraction to its counterion, which has usually an extremely low mobility, partly because of a local alteration in the equilibrium geometry of the radical cation relative to the neutral molecule. The

charge is carried along the chain. The possible electronic transition is also given in it.

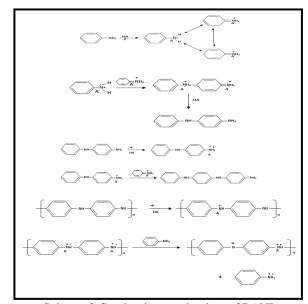
B. Conduction mechanism of PPY

The conduction mechanism of PPy is shown in scheme 2. converted to its conducting form using an oxidant or a PPy can be formed chemically or electrochemically through oxidative polymerization of pyrrole monomer. Oxidative polymerisation of pyrrole to PPy proceeds via a one electron oxidation of pyrrole to a radical cation, which subsequently couples with another radical cation to form the 2,2'- bipyrrole. This process is then repeated to form longer chains of PPy.



Scheme 2 Conduction mechanism of PPY

C. Conduction mechanism of PANI



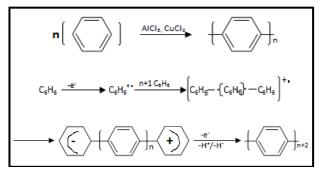
Scheme 3 Conduction mechanism of PANI

Conduction mechanism of PANI is shown in scheme 3. Polymerization of aniline involves oxidation of aniline monomer to form dimeric species as the oxidation potential of aniline is higher than those of dimers, subsequently formed oligomers and polymers. Upon creation, the dimers are immediately oxidized and then react with an aniline monomer via an electrophilic aromatic substitution, followed by further oxidation and deprotonation to afford the trimers. This process is repeated, leading eventually to the formation of PANI.



D. Conduction mechanism of PP

Conduction mechanism of PP is shown in scheme 4. The structural characteristics (meta or ortho linkages) and physical properties of the PP synthesized by oxidative coupling depend on the properties of the oxidising reagent.



Scheme 4 Conduction mechanism of PP

IV. SYNTHESIZING METHODS OF CPS

CPs can be synthesized by any one of the following methods:

A. Chemical method

CPs have been chemically synthesized through the oxidation or reduction of monomers and polymerization of corresponding monomers. One of its advantages is the chance of mass production at a reasonable price. A numeral studies have been applied to increase the yield and quality of the manufactured product attained via oxidative polymerization method. The principles of chemical route do not order the use of electrochemical methods.[44] For example, poly (3-hexylthiophene) is renowned and frequently studied CP that is almost generally produced chemically. PPy and PANI can be prepared chemically, however electrochemically prepared variants have frequently improved conductivity and mechanical properties. When preparing for a chemical polymerization, the basic need after conjugation is stability. Successful polymerization to high molecular weight entails that oligomers and low molecular weight polymers be reactive and soluble sufficient to polymerize. If an oligomer precipitates out of solution the polymerization should extend as a heterogeneous method, an increasingly unlikely view as the concentration of monomer and reactive polymer is diminishing. An unsuccessful chemical polymerization would terminate earlier to the entanglement molecular weight is attained, leaving a mechanically unstable coating on the reaction vessel walls. However, for a suitably soluble system, the chemical polymerization avows for the specific choice of oxidant to selectively produce cation radicals at the aniline can be conceded at environmentally suitable location on the monomer.

B. Electrochemical method

Electrochemical synthesis of CPs is very important among the different reported methods of synthesis, since it is simple, cost-effective, can be performed in a single section glass cell, reproducible and the fabricated films have required thickness and uniformity. The most widespread polymerization is divided into three categories: ringelectrochemical technique for preparation of ECPs is opening metathesis of cyclo-olefins; metathesis of alkynes,

monomers; cathodic reduction is used much less often. In the previous, synthesis of a polymer film and doping of counter ions as a consequence of oxidation happen simultaneously. Most frequently, the potential of monomer oxidation directing to polymerization is higher than that of charging of oligomeric intermediates polymer. A simplified means of electro polymerization of an electro active monomer, such as pyrrole or thiophene engaged alternate chemical and electrode reaction steps.[45] For example, in potentiodynamic electro polymerization of thiophene, a radical cation is generally probably formed in the initial, electrode reaction stage of thiophene electrooxidation, cleared by an anodic peak of high positive potential [46] and at the next chemical reaction stage, radical cation reacts with the monomer and the protonated dimer of a radical cation is produced. After that protonated dimer of a radical cation is electro oxidized to dication at the electrode reaction step.



Fig. 1 CHI 660C Electrochemical Workstation

C. Photochemical Method

Chemical and ECP methods have been the main procedures of finding polymers in industry and scientific research laboratories.[47] However during the previous two decapods, photochemical preparation, though awfully studied, has been reported to present few advantages in that it is a quick and inexpensive method and it is not destructive to the surroundings. The method is useful to the fabrication of some CPs. For examples, pyrrole has been effectively polymerized to PPy by irradiation through visible light using either as the photosensitizer or a suitable electron acceptor. Currently, the polymerizations of aniline in the presence of hydrogen peroxide through oxidative free radical coupling reactions have been initiated via horseradish peroxidise. The polymerization of circumstances compared to the chemical and electrochemical techniques.

D. Methathesis Method

Metathesis is defined as the chemical reaction between two compounds that results in the interchange of one part of each to form two different compounds. Metathesis anodic oxidation of appropriate electroactive functional acyclic or cyclic; and metathesis of diolefins. Evans et al



derivatives.[48] Synthesis of acetylene-based typically conjugated polymers by metathesis polymerization and polymer properties are studied by Masuda.[49]

E. Concentrated Emulsion Method

The emulsion polymerization method is a heterophase polymerization procedure where three segments can be classified: the water segment, the latex particle segment and the monomer droplet segment. The main mechanism in it is a radical polymerization. Methods with one segment present in the arrangement are bulk and solution polymerization, where the monomer as solvent and the initiator are in identical segment.[50] The synthesized polymer remains soluble either in the monomer or in the solvent until high modification. This method contains generally a micelle-forming surfactant, a water soluble initiator in a mixture through a water insoluble monomer. The chief loci of polymerization, compare to suspension polymerization, are the monomer swollen micelles and latex particles. Thus, the word emulsion polymerization is a misnomer; the initial point is an emulsion of monomer droplets in water, however the manufactured product is a distribution of latex particles. In microemulsion polymerization, the monomer droplets generally are very small and they turn out to be the locus of polymerization. It is also feasible to execute inverse emulsion polymerizations where the uninterrupted segment is organic in mixture with a water-soluble monomer in small water droplets. The use of it in the acrylic fiber industry is limited to the production of modacrylic masterpieces.

F. Inclusion Method

Inclusion polymerization generally manufactures For instance, the inclusion electroconductive polymer might fabricate a molecular wire. On the basis of inclusion, composites of such polymers with organic hosts have been synthesized. Miyata et al declared that this polymerization can be observed as a common space-dependent polymerization and should not be considered merely from the perspective stereoregular polymerization.[51] The overlooked in other studies on conventional solution and bulk polymerizations.

G. Solid State Method

Solid State polymerization is a procedure in which the polymer chain lengths are enlarged by heat in lack of oxygen and water, either by vacuum or removal with an inert gas to push away the by-products of reactions. The reaction is controlled by temperature, pressure and the diffusion of by-products from the core of the pellet to the shell.

It is a key move often used after melt-polymerization for the intention of enhancing the mechanical and rheological properties of polymers prior to injection blow

studied the metathesis of aniline and 1,2-Dihydroquinoline advanced industrial fibers. The chief industrial advantages of solid state polymerization focus on the use of simple and cheap apparatus and on avoiding some of the problems of conventional polymerization procedures.

H. Plasma Polymerization

Plasma polymerization is a novel process to manufacture thin films from a group of organic and organometallic preliminary materials. Plasma polymerized films are pinhole-free and highly cross linked and thus insoluble, thermally stable, chemically mechanically strong. Additionally such films extremely coherent and adherent to a range of substrates comprising conventional polymer, glass and metal surfaces.[53] Because of these outstanding properties they have been used massively in the last few years for a range of applications such as perm selective membranes, protective shells, biomedical materials, electronic, optical devices and adhesion supporters.

I. Pyrolysis Method

Pyrolysis is described as the chemical decay of organic materials by heating to elevated temperatures. It has established as a precious process for the investigation and detection of organic polymeric substances in the plastic and rubber production, dentistry, ecological shelter and in the failure testing. This method permits the direct study of very small sample quantity without the necessity of time consuming sample preparation. Spectroscopic methods can give a detection of the monomeric species present; though, pyrolytic degradation plays a significant function in the concluding assignment of the structure. Synthetic and natural polymers analysis is extensively done by pyrolysis gas chromatography.[54] Through chemical composite materials at the atomic or molecular level. So, polymerization, conjugated monomers mix with a surplus this kind of polymerization can unlock the path to unique quantity of an oxidant in an appropriate solvent, such as low-dimensionality composite materials with enormous acid. The polymerization takes place suddenly and needs continuous stirring. The subsequent technique is by electrochemical polymerization, which entails both the counter and reference electrodes placed into the solution having diluted monomer and electrolyte in a solvent. After applying an appropriate voltage, the polymer thin film instantly begins to deposit on the working electrode.

V. PROPERTIES OF CPS

CPs exhibits conduction, electronic, magnetic, wetting, mechanical, optical and microwave-absorbing properties.

Some of the properties of CPs are given below:

A. Electrical Conducting Properties

The conductivity of polymers depends upon the doping percentage, arrangement of polymer chains, conjugation length and the purity of the samples. ECPs are molecular in nature and be short of long range order. The molecular nature of polymers produces electronic movement around the individual macromolecules. The nature of procedures creating high conductivity is different for polymers and inorganic semiconductors. The elevated conductivities depend upon doping in the polymers are related with molding.[52] This method is extensively useful in creation of self-localized excitons such as solitons, industrial production of bottle-grade PET, films and polarons and bipolarons. These particles which create



from a powerful interaction among the charges on the behaviour such as high saturated magnetization. The chain attained as a result of doping. CPs having degenerate ground state for example trans-polyacetylene, charged solitons are the charge carriers, whereas in CPs with nondegenerate ground state for example cis-PA, PPy, PTh or PPV primarily polarons are produced on doping. These polarons then join to form spinless bipolarons which employ as the charge carriers. The potential for molecular engineering of the desired properties and the low cost of the polymers have made them extremely delightful materials for electrically-conductive applications. Hideki Shirakawa examined the electrical conductivity in doped PA.[55] The same author also studied the synthesis of highly conducting films of derivatives of PA (CH)_x.[56] Leung et al calculated the electrical and optical properties PANI of PA copolymers.[57] Tanaka et al investigated the tetracyanoquinodimethane.[71] optical and electrical properties of doped PA and their concluded that the polymer is ferri- or ferro-magnetic at temperature dependence.[58] The same author studied the results of impurities and thermal isomerization on the magnetization of 0.1 JT⁻¹kg⁻¹. Gosk et al described the electrical properties of PA.[59] The electrical properties of p-doped highly oriented PA are investigated by Begin's and his coworkers in 1989.[60] The conductivity of the doped PA is the maximum conductivity attained so far for any polymeric material.[61] But due to its less stability and problems in processibility commercialization has not been achievable. The effects of pressure on the electrical resistivity of iodine doped PA was explained by Matsushita in 1999.[62] Long et al synthesized electrical properties of carbon nanotube PANI composites.[63] Huang prepared the highly conductive, self assembled gold PANI nanocables and PANI carbon nanotubes.[64] Sarma et al investigated the synthesis of Au nanoparticle conductive PANI composites as oxidizing as well as reducing agent.[65] Chapman et al showed low energy conductivity of PF-doped PPy.[66]

Factors that affect the electrical conductivity are

- Density of charge carriers
- Their mobility
- The direction
- Presence of doping materials
- Temperature

B. Magnetic Properties

Magnetism of CPs depicts much interest due to their extraordinary magnetic properties as well as their technological applications. Moreover the structural characteristics and magnetic properties of nanomaterials to be merged into polymer matrix, transition metal oxide nanoparticles are of meticulous importance. Nandapure et al investigated the magnetic and transport properties of conducting PANI/nickel oxide in 2012.[67] It was also studied that the conductivity of the PANI/ nickel oxide nanocomposites reduced and the magnetization improved with the increase in weight proportion of nickel oxide in PANI. CP/ferromagnet film was prepared by anodicoxidation technique by Yan.[68] A composite of PPy with ferromagnetic behaviour was produced by a chemical method in the company of p-dodecyl benzenesulfonic acid sodium salt as a surfactant and dopant. The magnetic properties of the ending composites proved ferromagnetic

highest conductivity of 10 S/cm was attained beneath the most favourable synthetic circumstances.[69] Particles of NiFe_{1.95}Gd_{0.05}O₄ composites with different proportion of ferrite/PANI have been effectively prepared by in situ polymerization. Different ferrite/aniline proportions were picked by Aphesteguy in order to show magnetic properties with increasing proportion of PANI.[70] The modification in the magnetic and conductive properties after PANI coating were studied. The coercivity is approximately unaffected, whereas the magnetization significantly decreases. Zaidi et al reported the preparation and characterization of a novel type of polymer, PANI cyanoquinodimethane prepared from and acceptor molecule an Magnetic calculations Curie temperature above 350 K and a highest saturation magnetic properties of PANI doped with FeCl₃.[72] Ferromagnetism in PANI is observed by Trevedi in 2001.[73] Billas and his group studied the magnetism in iron, cobalt and nickel clusters from the atomic to the bulk level.[74] Zhang and his coworkers showed the preparation and characterization of ferromagnetic PANI with conductivity in an applied magnetic field.[75]

C. Optical Properties

The distinctive optical properties of CPs have been widely investigated because of their advantage in nanophotonic devices.[76] Via Genkin-Mednis approach, Chang found an accurate expression of the third order nonlinear optical susceptibilities of CPs.[77] Novel optical features have been observed by Yoshino in CPs doped with molecular dopants such as fullerenes.[78] Tanner et al examined the optical reflectance PA doped with high concentrations of potassium and the optical properties estimated by Kramers-Kronig study.[79] Fujii et al showed the optical properties of thin films of novel di-substituted acetylene polymers that demonstrate huge photoluminescence quantum efficiency in contrast with unsubstituted or monosubstituted PA.[80] Piao have synthesized helical PA [(CH)_v] for the first time with left and right-handed screw structures beneath chiral nematic reaction field.[81] Linaba et al investigated the effects of ammonium sulfide treatment on the electrical and optical properties of indium tin oxide/CP electrodes.[82]

D. Mechanical Properties

The magnetic properties of CPs have been widely investigated as they offer significant information on charge-carrying group and unpaired spins. Sulong et al studied the mechanical properties of nanotube/Graphite/polypropylene nanocomposite for a conducting polymer composite (CPC).[83] consequences of filler concentrations and chemical functionalization on the mechanical properties of the resulting CPCs were calculated by the same author. The functionalized CPC illustrates better strength and elongation than as produced CPC established on the tensile and flexural tests. The maximum flexural and



tensile strengths of it are 80 and 35 MPa, respectively. The fluoropolymer based additive at different additive/binder functionalized CPC also exhibits higher hardness than as CPC. The mechanical properties of uniaxially oriented PPV thin film synthesized simultaneous thermal exclusion and uniaxial extension of the poly sulphonium salt precursor have been calculated both in the machine and transverse directions.[84] These properties of it are anisotropic and dependent upon the degree of molecular orientation. Young's modulus varies between 2.3 and 37 GPa as a function of draw ratio in the machine direction and between 2.3 and 0.5 GPa in the transverse direction. Tensile properties of conducting poly (3-cyclohexyl thiophene) films at different temperatures are studied by Somanathan.[85] Sgreccia et al investigated the mechanical properties of hybrid proton CP combines based on sulfonated polyetherketones.[86]

E. Microwave absorbing properties

CPs as innovative microwave interesting materials has been traversed due to their lower density, simple processibility and low cost. Via free space method, the Ting examined the microwave absorbing properties by determining complex permittivity, complex permeability and reflection loss in the microwave frequency range.[87] The same author also proved that PANI addition was valuable for attaining a large absorption over a broad range. Wai et al studied frequency microwave absorption performances nanocomposites including TiO₂ nanoparticles.[88-89] nanocomposites reinforced with tungsten oxide nanoparticles and nanorods are synthesized using facile surface initiated polymerization technique.[90] Guo showed electrochemical impedance spectroscope study of microwave absorbing shells on magnesium alloy in 3.5 wt.% NaCl solution.[91] Hosseini et al investigated the microwave absorbing properties of magnetic nanofiber of polystyrene polyvinyl pyrrolidone.[92] Nanofiber having a diameter varies from 30 to 40 nm at ambient temperature showed the coercive field around 25 KV and saturation magnetization was 1.1emu/g.

F. Wettability

Surface wettability plays a crucial part in the performances of materials. The control of the surface wettability is important for various applications including cookware coatings, self cleaning windows for the industry of automotive and aeronautics, water proof textiles, antifingerprint or anti-reflective properties for optical instruments and mobile phones, liquid transportation, separation membrane, cell and antibacterial adhesion. Xu et al investigated the preparation and surface wettability of nanorod films modified with triethoxyoctylsilane.[93] Darmanin et al. studied the wettability of poly (3-alkyl-3,4-propylenedioxythiophene) fibrous structures forming nanoporous, microporous or micro/nanostructured arrangements.[94] Lin investigated the development of the tunable wettability characteristics of poly(3-alkylthiophene) thin films.[95] Teh et al investigated the effect of redox-induced reformation of PPy on its surface morphology and wettability.[96] San et al investigated the influences of

and additive/filler proportions on surface wettability of polymer composite bipolar plates.[97]

VI. APPLICATIONS

A. Supercapacitors

Supercapacitor (SC) is the common term for a family of electrochemical capacitors. CPs are a subject of interest for many researchers due to their multiple applications. SCs have been emphasized on the growth of new materials superior customized electrode with performance.[98] The substances for electrode of SCs are generally transition metal oxides, high surface carbons and CPs. SCs based on CPs have benefits such as superior capacitive energy density and low material cost. Superior electrical conductivity, better pseudo-capacitance and doping/dedoping rate throughout rapid charge/discharge procedure are their key benefits. CPs have some disadvantages also such as small life cycle and slow ion transport. That's why the nanocomposite electrodes based on carbon nano tubes (CNT) coated with CPs have been extensively used for SCs.[99] The large surface area and high conductivity of CNT improved the redox property of CPs. Moreover, the structure and capacitance of the nanocomposite are essentially susceptible to the synthetic mode. SCs based on gel polymer electrolytes [100] and proton conducting membranes have been studied by various authors.[101] The proton conducting membranes in their extremely hydrated form have superior mechanical strength, elevated ionic conductivity, excellent dimensional stability compared to gel polymer electrolytes.

B. Light emitting diodes

During last two decades, PLEDs synthesized from CP have drawn international attention as contestants for the next generation of emissive flat panel displays and the same organic structures have been utilized as light detector appliances similar to photodiodes or solar cells. CP ultrathin film employed as a hole injection layer for organic optoelectronic equipments such as organic light emitting diode also has been a issue of importance in current time. In the hole injection layer, CPs plays a crucial role to effectively insert holes from anode into the device.[102] The first organic light emitting diode was produced with anthracene crystals in 1965 but unsuccessful to draw attention because of its poor publication performance. Then describing electroluminescence from a polymer (polyvinyl carbazole) by Partridge [103], in 1983, remained largely unnoticed. It lasted until 1990 before a large academic and industrial importance in the field of light-emitting conjugated polymers was established, initiated by a publication from Friend and co-workers describing EL from PPV films. A lot of research in the field has been focussed towards the growth of new efficient polymeric emitters. A whole range of PLEDs, producing over the entire visible wavelength region from blue to red, has been reported.[104] Furthermore, the LED performance was significantly improved, by means of additional charge-transport layers.[105] Besides PANI, PEDOT, mostly due to its



properties, has been launched into organic light emitting diodes as hole injection layer. Burroughes et al studied the LED based on conjugated polymers.[106] Braun improved efficiency in semiconducting PLEDs.[107] Despite the rapid progress in the field of polymeric light-emitters, no commercial displays based on PLEDs have been manufactured as yet.

C. Solar Cells

Polymer solar cells (PSCs) have grown as a capable and commercial option to silicon-based solar cells. Several considerable advantages of PSCs comprise low expenditure of production, simple processing, mechanical flexibility and versatility of chemical structure from progresses in organic chemistry. Currently, several studies have been performed on flexible and lightweight appliances using a plastic film substrate instead of a brittle glass substrate. To synthesize the fully plastic PSCs, it is compulsory to apply transparent anode via organic-based materials. Heo et al studied the patternable solution of cells flexible polymer solar using polydimethylsiloxane.[108] PSCs serve as renewable sources of electrical energy because of their various benefits, such as low cost production and simple processing on flexible substrates. The working efficiency of PSCs has been significantly enhanced by using bulkheterojunction model as an active layer where electron donor and acceptor materials are uniformly combined in a solution and fabricate a thin film sandwiched between two electrodes. Liang et al. studied the whole simulation of a traditional bulk-heterojunction apparatus based on the poly (3-hexylthiophene-2,5-diyl).[109] The power conversion efficiency of state of the art PSCs has been reported more than 9% for single cells, 10% for tandem cells and 11.0% for the PSC based on P3HT. Huang et al studied the photovoltaic performance of PSCs buffered by these metal oxide layers and the applicability of these interfacial layers that was demonstrated both with P3HT and a low band gap polymer PBDT-T8-TPD.[110] Efficient inverted PSCs were studied by Li.[111] Yu et al demonstrated that onedimensional photonic crystals as distributed Bragg reflectors can effectively improve the performance of semitransparent PSCs based on the blend of P3HT: ICBA.[112] He reported a maximum power conversion efficiency of 4.12%, a highest transmittance of 80.4% at 660 nm and an average transmittance of 55.6% in the wavelength range of 600-800 nm are obtained in the case of N = 8, corresponding enhancement of 24.1% in PCE.

D. Transistors and data storage

CPs has established application in electronics as field effect transistors and for charge storage because of their outstanding properties. High sensitivity of CPs can be attained by operating them as field effect transistors because of their ability to magnify in-situ and to gatemodulate channel conductance. Grigorian et al studied the structural and morphological modifications of P3HT thin films in the planar geometry of an organic field effect transistor apparatus beneath an applied electric field and

exceptional electrical conductivity and optoelectronic Majumdara and co-workers have synthesized and characterized sandwich-type apparatus based on an oriented PTh derivative.[114] They also have shown conductance switching by calculating capacitance of the apparatus and have explored the high and low conducting states of it. Hiraoka et al. studied the characteristics of polymer light-emitting transistors with Ag-nanowire source/drain electrodes manufactured on polymer substrate.[115] The maximum external quantum efficiency is 0.6%. He also demonstrated the possibility of producing flexible polymer light-emitting transistors using Ag nano wires electrodes. Gurunathan et al have given summary of several technological applications of these polymeric materials to electronics, optoelectronics tools like energy as storage applications solid-state rechargeable batteries.[116] SnO₂ nanoparticles evenly decorate PPy nanowires which are produced by electrochemical reaction method showed porous reticular morphology and homogenous allocations.[117] In lithium ion batteries as anode materials, the distinct nanostructured hybrids have shown improved Li⁺ storage performance. Wanekaya et al studied the field effect transistors based on single nanowires of CPs.[118] He found that the performance of single nanowires conducting polymer field effect transistor was comparable to the silicon nanowire field effect transistor.

E. Sensors

The application of CPs in sensor technologies includes the CPs as an electrode modification in order to enhance sensitivity, to impart selectivity, to suppress interference and to give a support matrix for sensing materials. Few sensors employing CPs are discussed below:

E.1 Gas sensors:

The liberation of gaseous impurities like SO₂, nitrogen oxide and toxic gases from associated industries has become a severe ecological concern. Sensors are essential to identify and evaluate the concentration of such gaseous pollutants. PANI, PPY and PTh have generally been used in fabrication of gas sensor apparatus. Amrani et al studied the fabrication, characterisation and multi frequency calculations of poly N-(2-pyridyl) pyrrole for sensing applications.[119] Badhulika investigated the synthesis, characterization and subsequent assessment of PEDOT doped with poly (styrene sulfonic acid) coated single walled carbon nanotubes sensors for sensing analytes in industries.[120] Electrical characterization in terms of change in resistance, cyclic voltammetry and FET measurements was performed to confirm the presence of PEDOT: PSS coating on single walled carbon nanotubes. PEDOT nanowires were developed by wetting Al₂O₃ membrane template technique in order to find highly arranged structure of nanowires and the self-assembly film of nanowires at air/water boundary.[121] The results demonstrated that PEDOT nanowire surfactant complex at air/water interface had fine self-assembly capacity and the stable float sheet was produced with collapse pressure >50 mN/m. Waghuley et al studied the synthesis of PPy and its application as a CO₂ gas sensor.[122] He also showed that these changes are partially reversible in nature.[113] the resistance increase of the material in the presence of



CO₂ gas is due to the orbital overlap of neighbouring Choa et al showed the influence of temperature and along the complete chain, which offers semiconducting and conducting properties as CO₂ molecules formed weak bonds with π electrons of PPy. Doa et al studied the sensitivity of conductimetric acetone gas sensor based on sensor PPy and PANI.[123] Parmar et al showed the ethanol sensing using CuO/Multi walled nanotubes thin film.[124] Singh et al investigated various types of metallopolymer as LPG sensors.[125-127] Pomogailo et al investigated polymer matrix nanocomposite gas sensing materials.[128] The investigations on gas sensing of Cu/Pd bimetallic nanostructures have been shown by A.K. Jaiswal et al.[129] The gas sensing setup is shown in Fig. 2.[130]

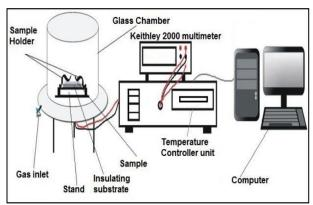


Fig. 2 Schematic diagram of laboratory gas sensing set up reprinted with permission [130]

E.2 Bio Sensors

Currently, CPs are used in chemical analysis for the detection of ions and molecules in the liquid phase at the large scale. The growth of biosensors has been a particularly important area over the last twenty years. Mahrotra et al showed the latest progress in biosensors and their uses in food investigation, environmental control, clinical detection, medicinal and farming industries, etc.[131] Adhikari et al. examined several materials for sensor applications and stated the use of CPs either in sensing mechanism or in immobilizing the ingredient responsible for sensing the analyte.[132] Freire reported the development of electrochemical biosensors by direct transfer.[133] The films synthesized by electrochemical co-deposition of enzymes on CP or conductive substrates have been used to produce biosensors.[134]

E.3 Humidity Sensors

Humidity sensors (HSs) are competent for the detection of the relative humidity in different environments with respect to electrical [135-138], optical [139-41] and other physical parameters.[141-144] These sensors drawn huge attention in the industrial and medical fields. The calculation and control of humidity are crucial in several regions such as food and electronic industry, domestic atmosphere, medical, etc. Hydrophilic properties of polymer, polymer composites and modified polymers have been used in HS devices. Jain et al studied the behaviour of HSs with PANI doped with different weak acids such as

molecules of the PPv structure, the π electrons delocalize relative humidity of PPv sensor.[146] The author found that the initial impedance of the PPy sensor was increased with enhancement in humidity and decrement of temperature, respectively. The reproducibility of PPy was outstanding at different circumstances. Parvatikar et al studied the electrical and humidity sensing properties of PANI/WO₃ nanocomposites.[147] Kulkarni et al studied the poly(Nmethyl aniline) doped with several acids by a chemical polymerization technique with ammonium persulphate as an oxidizing agent.[148] These polymers were then effectively developed as HSs. Among the several acids utilized for the doping of polymer, the H₃PO₄-doped polymer demonstrated the excellent sensing response and was found to be excellent applicant for a HS. HS based on PANI nanofibres was synthesized by Zenga and its response to humidity was studied.[149] The sensor responded to low relative humidity (<50% RH) generally by decreasing electrical resistance with enhancing humidity. Though, at higher relative humidity the sensor quashed its responses by enhancing the electrical resistance with humidity. The schematic diagram of self designated humidity controlled chamber integeneously fabricated in our lab as shown in Fig. 3.

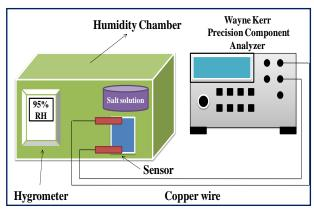


Fig. 3 Schematic diagram of humidity sensing set up.

F. Corrosion protection

CP coatings for example PANI, PPy, etc. have been revealed to suggest corrosion protection of ferrous and non-ferrous metals. Sathiyanarayanan et al prepared the PANI-TiO₂ composite by chemical polymerization method in the existence of aniline and TiO₂ by APS oxidant.[150] This review summarizes the investigations made by several investigators on the corrosion resistant properties of CPs. Plesu et al have examined the performance of organic phosphorous acid doped PANI with acrylic binder on the corrosion protection of steel in 3.5% NaCl solution.[151] Gurunathan et al have synthesized and characterized the conducting PANI-TiO₂ composites and examined their application as cathode substance in rechargeable battery.[152] Xu et al have studied the nature of bonding of PANI with TiO2 and showed the presence of hydrogen bonding between them.[153] Zhang et al have investigated the solid phase photo catalytic degradation of PANI-TiO₂ nano composite.[154] Le et al examined the CSA, diphenyl phosphate, and maleic acid blends.[145] corrosion of iron shielded by PPy films with a range of



thicknesses in NaCl 3% solution by open circuit potentials potentiodynamically layered films of octanoic acid 2electrochemical impedance spectroscopy.[155] Fenelon et al investigated the synthesis of pyrrole at a copper electrode in a near neutral sodium oxalate solution to create a uniform and adherent PPy film.[156] These films stayed stable and conducting for periods more than 8 days and revealed important corrosion protection properties in acidified and neutral 0.1 mol dm⁻³ NaCl solutions even on polarization to high anodic potentials.

G. Batteries

This is the first area where CPs guarantees to have a huge commercial impact. Batteries have various parts: the electrodes allow for compilation of current and diffusion of power; the cathode material get reduced as the anode material is oxidized and vice versa; the electrolyte offers a physical partition among the cathode and the anode and supplies a source of cations and anions to balance the redox reactions. Sultana et al studied the polymer battery arrangement based on PPy doped with dopants of ptoluenesulfonic acid and indigo carmine.[157] Zhu et al synthesized a unique single ion CP electrolyte, lithium polyvinyl alcohol oxalate borate, from the reaction of poly (vinyl alcohol) with different molar ratio of boric acid, oxalic acid and lithium carbonate.[158] Its electrochemical window can be stable till 7 V which is of huge importance for high voltage lithium ion batteries with high energy electrolyte based on ionic liquid for lithium and lithiumion batteries.[159] Samsudina et al discovered the biopolymer materials based carboxymethyl cellulose as a proton conducting biopolymer electrolyte for application of further changes as the positive electrode in standard lithium ion batteries.[161] Guerfi et al investigated the high cycling stability of zinc-anode/CP rechargeable with non-aqueous electrolyte.[162] This examination showed that the battery experiences a stern self-discharge of 48% per day. Duan et al fabricated the CP-coated sulfur composite cathode materials based on layer-by-layer assembly for rechargeable lithium-sulphur batteries.[163] Xuan and his coworkers demonstrated a thin polymer-air battery where the anode and cathode are based on the PEDOT.[164]

H. Electrochromic device

Electrochromic devices are arrangement of significant industrial engrossment due to their convenient transmission, absorption and/or reflectance. Somani et al studied the electrochromic response of PPy /Prussian blue and PANI / Prussian blue composite films in various electrolytes for example KCl, LiClO₄, K₂SO₄, KNO₃, etc., by putting the Prussian blue films on zenith of the conducting PPy and PANI films synthesized by ion results in redox cycling of CP based electrochromic Plesse

thiophen-3-ylethyl ester, decanedioic acid bis-(2-thiophen-3-yl-ethyl) ester and EDOT.[168] A modern method for the electrochemical description of an apparatus comprised by two electroactive films of CPs, for example electrochromic windows, artificial muscles, polymeric batteries or SCs are suggested by Padilla.[169] Shaplov et al constructed the truly solid state electrochromic devices via polymeric ionic liquids as solid electrolytes and electrodes formulated by vapour phase polymerization of EDOT.[170] Yigitsoy et al synthesized a monomer 2,5di(thiophen-2-yl)-1-p-tolyl-1H-pyrrole using reaction of 1,4-di (2-thienyl)-1,4-butanedione and p-toluidine in the company of catalytical amount of p-toluenesulphonic acid and studied its electrochromic application.[171] Sindhu et al studied the spectral and optical performance of **PEDOT** collected electrochromic on translucent glass polymer conducting oxide coated and substrates.[172] Arslan et al studied the electrochromic properties of a soluble CP: Poly(1-(4-fluorophenyl)-2,5di(thiophen-2-yl)-1H-pyrrole).[173] Maa et al fabricated the red-blue switching binary polymer electrochromic devices via room temperature ionic liquids.[174] Shen et al studied the complementary electrochromic device based on carbon nanotubes/CPs.[175]

I. Radar application

density. Lewandowski et al demonstrated the Li+ CP RAdio Detection and Ranging (RADAR) is an objectdetection method that utilizes radio waves to find the range, altitude, path or speed of objects. It can be employed to identify aircraft, ships, spacecrafts, motor vehicles, weather formations and topography. in rechargeable proton battery.[160] PEDOT-LiFePO₄ camouflage works in a different manner, in that it composite films prepared by Trinh were utilized exclusive replicates back in a manner i.e. different from the entity it covers and absorbs microwave emission as it has additional continuously changeable impedance. Wright et al studied the electrical characteristics of PPy composites at microwave frequencies.[176] Gama et al studied that MnZn ferrite/rubber was used as radar absorbing materials and investigated the dependence of microwave absorption properties on ferrite volume fraction in it.[177] X and Ku band of cotton fabric coated with Ni-Zn ferrite and their microwave absorption effects were demonstrated by Gupta.[178] Due to its thin and flexible properties, the coated fabric can be utilized as clothes in shielding human being from harmful microwaves and as well as radar camouflage coating display in defence. Phang et al studied microwave absorption behaviors nanocomposites containing TiO₂ nanoparticles.[179]

J. Actuators

An actuator is a kind of device that is dependable for controlling a system and it is operated by a source of energy, usually electric current, hydraulic fluid pressure and changes that energy into action. Yamato et al electrochemical techniques.[165] Jensen et al studied the fabricated tubular linear actuators using PPy in 2006.[180] described the fabrication of conducting materials.[166] Tarkuc et al synthesized a soluble CP: 1- interpenetrating polymer arrangements for actuator Phenyl-2,5-di(2-thienyl)-1H-pyrrole and explored it for uses.[181] Punning explains a new self-sensing ion CP electrochromic use.[167] Camurlu et al constructed the metal composite actuator.[182] This actuator provides binary type polymer electrochromic devices based on knowledge of its own location and therefore can also be



of water vapour absorption and electro-active polymer actuating behaviour of free standing films made of PEDOT doped with poly (4-styrenesulfonate) was [13] investigated by Okuzaki.[183] Du et al fabricated the bending actuators using the conventional double-layer beam bending theory executed by ignoring the thickness of the thin intermediate metal coatings for the sake of simplification.[184] Gaihre et al compared displacement study of bilayer actuators including of CPs, synthesized PPy, **PEDOT** or poly propylenedioxythiophene).[185] Itik et al investigated the dynamics of a PPy-based conducting electroactive polymer actuator which is required to track replicating reference instructions for location control uses.[186] Han et al synthesized the CP electrochemical actuator equipped of high-strength three layered composite films of PTh and PPy.[187] Zainudeen prepared the PEDOT and PPy bilayer and trilayer actuators.[188] Jager reported the techniques for effectively moulding and interfacing of [20] A.A. Athawale and M.V. Kulkarni, "Polyaniline and its substituted such tri-layer PPy microactuators.[189] The PPy tri-layer actuators were moulded via modified microfabrication technology together with photolithography.

VII. CONCLUSION

This review describes the different types of CPs, synthesis techniques, conduction mechanism, properties and their applications in various fields. The research and progressive attempts of the past twenty years in the field of CPs have been discussed. To realize the importance of CPs, it is very important to enhance their processibility, environmental and thermal studies.

ACKNOWLEDGEMENT

Financial help in terms of UGC-RGNF (F1-17.1/2013-14/RGNF-2013-14-SC-UTT-54470) scheme is highly acknowledged by RK.

REFERENCES

- J.L. Bredas and G.B. Street, "Polarons, Bipolarons and Solitons in Conducting Polymers," Acc. Chem. Res, vol. 18, pp. 309-315, July 1985. A.G. MacDiarmid, "A novel role for organic polymers," Angew
- Chem Int., vol. 40, pp. 2581-2590, 2001.
- [3] H. Shirakawa, "The discovery of polyacetylene film: the dawning of an era of conducting polymers (Nobel Lecture)," Angew Chem Int., vol. 40, pp. 2574-2580, 2001.
- A.J. Heeger, "Semiconducting and metallic polymers: the fourth generation of polymeric materials (Nobel Lecture)," Angew Chem Int., vol. 40, pp. 2591-2611, 2001.
- X.F. Lu, W.J. Zhang, C. Wang, T.C. Wen and Y. Wei, "One dimensional conducting polymer nanocomposites: synthesis, properties and applications," Prog. Polym. Sci., vol. 36, pp. 671-712, 2010.
- [6] J. Stejskal, I. Sapurina and M. Trchova, "Polyaniline nanostructures and the role of aniline oligomers in their formation," Prog. Polym. Sci., vol. 35, pp. 1420-1481, 2010.
- "Possibility of Synthesizing an Organic W.A. Little. Superconductor," Physical Review, vol. 134, pp. 1416-1424, 1964. M. Hatano, K. Kambara and K.O. Kamoto, "Paramagnetic and
- electric properties of Polyacetylene," Journ. Polym. Sci., vol. 51, pp. S26-S29, 1961.
- T. Yamamoto, K. Sanechika and A. Yamamoto, "Preparation of thermostable and electric-conducting poly(2,5-thienylene)," Journ. Polym. Sci., vol. 18, pp. 9-12, 1980.
- [10] J.W.P. Lin and L.P. Dudek. "Synthesis and properties of poly(2,5- [35] thienylene)," Journ. Polym. Sci., vol. 18, pp. 2869-2873, 1980.

- employed as a position sensor. Temperature dependence [11] G.B. Street and T.C. Clarke. "Conducting Polymers: A Review of Recent Work," J. Res. Dev., vol. 25, pp. 51-57, 1981.
 - [12] G. Schopf and G. Kobmehl, "Polythiophenes-Electrically Conducting Polymers," Adv. Polym. Sci., vol. 129, pp. 150-166, 1997. J. Roncali, "Conjugated poly(thiophenes): syn
 - poly(thiophenes): synthesis. functionalization and applications," Chem. Rev., vol. 92, pp. 711-738, 1992,
 - [14] J. Roncali. "Synthetic Principles for Band gap Control in Linear π -Conjugated Systems," Chem. Rev., vol. 97, pp. 173-206, 1997.
 - R.D. McCullough, "The Chemistry of Conducting Polythiophenes," Adv. Mat., vol. 10, pp. 1-24, 1998.
 - [16] J.L. Reddinger and J.R. Reynolds, "Molecular Engineering of p-Conjugated Polymers," Adv. Polym. Sci., vol. 145, pp. 57-122, 1999.
 - D.T. McQuade, A.E. Pullen and T.M. Swager. Conjugated Polymer-Based Chemical Sensors," Chem. Rev., vol. 100, pp. 2537-2574, 2000.
 - [18] H. Letheby, "On the production of a blue substance by the electrolysis of sulphate of aniline," J. Chem. Soc., vol. 15, pp. 161-163, 1862,
 - D. Lee, S. Baek, M. Ree and O. Kim. "Effect of the Electrode Material on the Electrical-Switching Characteristics of Nonvolatile Memory Devices Based on Poly(-anthranilic acid) thin films," Elec. Dev. let., vol. 29, pp. 694-697, 2008.
 - derivatives as sensor for aliphatic alcohols," Sens. Act. B, vol. 67, pp. 173-177, 2000.
 - [21] S.C.K. Misra, P. Mathur and B.K. Srivastava, "Vacuum-deposited nanocrystalline polyaniline thin film sensors for detection of carbon monoxide," Sens. Act. B, vol. 114, pp. 30-35, 2004.
 - K. Crowley, A. Morrin, R.L. Shepherd, M. Panhuis, G.G. Wallace, M.R. Smyth and A.J. Killard, "Fabrication of PANI-based gas sensors using piezoelectric inkjet and screen printing for the detection of hydrogen sulphide," Sens. Jour., vol. 10, pp. 1419-1426, 2010.
 - [23] S. Banerjee, D. Konwar and A. Kumar, "PANI nanofiber reinforced nanocomposite based highly sensitive piezoelectric sensors for selective detection of hydrochloric acid: Analysis of response mechanism," Sens. Act. B, vol. 190, pp. 199-207, 2014.
 - [24] R. Surville, M. Jozefowicz, L.T. Yu, J. Pepichon and R. Buvet, "Electrochemical chains using protolytic organic semiconductors," Elect. Act., vol. 13, pp. 1451-1458, 1968.
 - A. Diaz and J. Logan, "Electroactive polyaniline films," Jour. Electro. Chem., vol. 111, pp. 111-114, 1980.
 - [26] J.H. Burroughes, D.D.C. Bradley, A.R. Brown, R.N. Marks, K. MacKay, R.H. Friend, P.L. Burns and A.B. Holmes, "Lightemitting diodes based on conjugated polymers," Nature, vol. 347, pp. 539-541, 1990.
 - D.L. Wise, G.E. Wirek, D.J. Trantolo, T.M. Cooper and D. Gresser, "Electrical and Optical Polymer Systems," Poly. Int., vol. 49, pp.
 - [28] R. McNeill, R. Siudak, J.H. Wardlaw and D.S. Weiss, "Electronic Conduction in Polymers: The Chemical Structure of Polypyrrole,' Aust. J. Chem., vol. 16, pp. 1056-1075, 1963
 - A.F. Diaz, K.K. Kanazawa and G.P. Gardini, "Electrochemical polymerization of pyrrole," J. Chem. Soc. Chem. Commun., vol. 14, pp. 635-636, 1979.
 - A. Dall'Olio, G. Dascola, V. Varacco, V. Bocchi and C.R. Seances, "Electron paramagnetic resonance and conductivity of an electrolytic oxypyrrole [(pyrrole polymer)]," black. Acad. Sci. Ser., vol. 267, pp. 433-435, 1968.
 - J. Simonet and J. Raultberthelot, "Electrochemistry- a technique to form, to modify and to characterize organic conducting Polymers.' Prog. Sol. Stat. Chem., vol. 21, pp. 10-48, 1991.
 - K.K. Kanazawa, A.F. Diaz, R.H. Geiss, W.D. Gill, J.F. Kwak, J.A. Loean, J.F. Rabolt and G.B. Street, "Organic metals: polypyrrole, a stable synthetic metallic polymer," J. Chem. Soc. Chem. Commun., vol. 19, pp. 854-855, 1979.
 - [33] S. Kirchmeyer and K. Reuter, "Scientific importance, properties and growing applications of poly(3,4-ethylenedioxythiophene)," J. Mater. Chem., vol. 15, pp. 2077-2088, 2005.
 - L.B. Groenendaal, B.F. Jonas, D. Freitag, H. Pielartzik and J.R. Reynolds, "Poly(3,4-ethylenedioxythiophene) and its derivatives: Past, present, and future," Adv. Mat., vol. 12, pp. 481-494, 2000.
 - A. Bello, M. Giannetto, G. Mori, R. Seeber, F. Terzi and C. Zanardi, "Optimization of the DPV potential waveform for



- Sens. Act. B, vol. 121, pp. 430-435, 2007.
- [36] K.S. Senthil, J. Mathiyarasu, K.L.N. Phani and V. Yegnaraman, "Simultaneous determination of dopamine and ascorbic acid on (3,4-ethylenedioxythiophene) modified glassy electrode," J. Sol. Stat. Elect., vol. 10, pp. 905-913, 2005.
- [37] X. Zhang, A.G. MacDiarmid and S.K. Manohar, "Chemical [60] D. Begin, J.F. Marache and D. Billaud "Electrical properties of psynthesis of PEDOT nanofibers," Chem. Commun., vol. 42, pp. 5328-5330, 2005.
- [38] G. Heywang, F. Jonas, "Poly(alkylenedioxythiophene)s-new, very [61] stable conducting polymers," Adv. Mater., vol. 4, pp. 116-118, 1992.
- [39] J.H. Burroughes, "Light-Emitting Diodes Based on Conjugated Polymers," Nature, vol. 347, pp. 539-541, 1990.
- [40] N.S. Sariciftci, D. Braun, C. Zhang, V.I. Srdanov, A.J. Heeger, G. Stucky and F. Wudl, "Semiconductor polymerbuckminsterfullerene heterojunctions: diodes, photodiodes and photovoltaic cells," Appl. Phys. Lett., vol. 62, pp. 585-587, 1993.
- [41] L. Song, L. Zibiao, X. Fang, G.Q. Chen, Y. Huang and X. Kaitian, Synthesis and Characterization of Polyparaphenylene from cis-Dihydrocatechol," J. Appl. Poly. Sci., vol. 110, pp. 2085-2093,
- [42] D.G.H. Ballard, A. Courtis, I.M. Shirley and S.C. Taylor, "Synthesis of Polyphenylene from a cis-dihydrocatechol biologically produced monomer," Macromol., vol. 21, pp. 294-304, 1998.
- [43] D. Kumar and R.C. Sharma, "Advances in Conducting Polymers," Eur. Polym. J., vol. 8, pp. 1053-1060, 1998.
- [44] P.S. Sharma, A. Pietrzyk-Le, F. D'Souza and K.W. Wlodzimierz, "Electrochemically synthesized polymers in molecular imprinting for chemical sensing," Anal. Bioanal. Chem., vol. 402, pp. 3177-3204, 2012.
- [45] J. Guay and A. Diaj, "Electrooxidation of soluble α,α-Coupled thiophene oligomers," Chem. Mater., vol. 4, pp. 254-255, 1992.
- [46] A.L. Gomes, M.B.P. Zakia, J.G. Filho, E. Armelin, C. Alemán "Preparation and characterization of and J.S.D. Campos, semiconducting polymeric blends: Photochemical synthesis of poly(3-alkylthiophenes) using host microporous matrices of poly(vinylidene fluoride)," Poly. Chem., vol. 3, pp. 1334-1343, 2012.
- [47] A. Deronzier and J.C. Moutet, "Polypyrrole films containing metal complexes: synthesis and applications," Coord. Chem. Rev., vol. 147, pp. 339-371, 1996.
- [48] P. Evans, R. Grigg and M. Monteith, "Metathesis of aniline and 1,2-Dihydroquinoline Derivatives," Tetrahed. Lett., vol. 40, pp. 5247-5250, 1999.
- [49] T. Masuda, S.M. Karim and R. Nomura, "Synthesis of acetylenebased widely conjugated polymers by metathesis polymerization and polymer properties," J. Mol. Cataly. A: Chem., vol. 160, pp. 125-131, 2000.
- [50] P.C. Yue, C.Z. Hua, Z.H. Huang and K.L. Huang, "Effect of water phase concentration on the emulsion polymerization of Polyaniline," J. Cent. South Univ. Technol., vol. 8, pp. 140-142, 2001.
- [51] M. Miyata, F. Noma, K. Okanishi, H. Tsutsumi and K. Takemoto, "Inclusion Polymerization of Diene and Diacetylene Monomers in Deoxycholic Acid and Apocholic Acid Canals," Adv. Incl. Sci., vol. 4, pp. 249-252, 1987.
- [52] P. Staiti and F. Lufrano, "Design, fabrication and evaluation of a 1.5 F and 5 V prototype of solid state electrochemical supercapacitor," J. Electrochem. Soc., vol. 152, pp. A617-A621,
- [53] F. Arefi, V. Andre, P.M. Rahmati and J. Amouroux, "Plasma polymerization and surface treatment of polymers," Pur. Appl. Chem., vol. 64, pp. 715-723, 1992.
- [54] H.B. Brom, Y. Tomkiewicz, A. Aviram, A. Broers and B. Sunners, "On a new conducting polymer-pyrolyzed Kapton," vol. 35, pp. 135-139, July 1980.
- [55] H. Shirakawa, "Electrical conductivity in Doped Polyacetylene," Phys. Rev. Lett., vol. 39, pp. 1098-1101, 1977.
- C.K. Chiang, M.A. Drug, S.C. Gan, A.J. Heeger, E.J. Lewi's, A.G. Diarmid, Y.W. Park and H. Shirakawa, "Synthesis of Highly Conducting films of derivatives of Polyacetylene, (CH)x," J. Am. Chem. Soc., vol. 100, pp. 1013-1015, 1978.
- [57] L. M. Leung, K.H. Tan, T.S. Lam and H.W. Dong, "Electrical and optical properties of Polyacetylene copolymers," React. Funct. [82] Y.J. Linaba, B.Y. Liu and Y.M. Chin, "Effects of (NH4)₂S_x Polym., vol. 50, pp. 173-179, 2002.

- determination of ascorbic acid on PEDOT-modified electrodes," [58] H.Tanaka, K. Sataka and T. Miyamae, "Temperature dependence of optical and electrical properties of doped Polyacetylene," Synth. Met, vol. 101, pp. 370-372, 1991.
 - H. Tanaka and T. Danno. "Effects of impurities and thermal isomerization on the electrical properties of Polyacetylene," Synth. Met., vol. 17, pp. 545-550, 1987. of
 - doped highly oriented Polyacetylene," Synth. Met., vol. 34, pp. 671-676, 1989.
 - J. Kamoto and A. Takahari. "Synthesis and electrical properties of Polyacetylene yielding conductivity of 10⁵S/cm," Synth. Met., vol. 41 pp. 7-12, 1991.
 - A. Matasushita, K. Akagi, T.S. Liang and H. Shirakawa "Effects of pressure on the electrical resistivity of iodine doped Polyacetylene," Synth. Met., vol. 101, pp. 447-448, 1999.
 - Y. Long, Z. Chen, X. Zhang, J. Zhang and Z. Liu. "Synthesis and electrical properties of carbon nanotube polyaniline composites,' Appl. Phys. Lett., vol. 85, pp.1796-1798, 2004.
 - [64] K. Huang, Y. Zhang, Y. Long, J. Yuan, D. Han, Z. Wang, L. Niu and Z. Chen. "Preparation of highly conductive, self-assembled gold=polyaniline nanocables and polyaniline nanotubes," Chem. Eur. J., vol. 12, pp. 5314-5319, 2006.
 - [65] T.K. Sarma, D. Chowdhury and A. Paul. "Synthesis of Au nanoparticle-conductive Polyaniline composites as oxidizing as well as reducing agent," Chem. Commun., vol. 10, pp. 1048-1049, 2.002
 - B. Chapman, "Low-energy conductivity of PF-doped Polypyrrole," Phys. Rev. B, vol. 60, pp. 13479-13483, 1999.
 - B.I. Nandapure, S.B. Kondawar, M.Y. Salunkhe, and A.I. Nandapure. "Magnetic and transport properties of conducting polyaniline/nickel oxide nanocomposites," Adv. Mater. Lett., vol. 4, pp. 134-140, 2013.
 - [68] F. Yan, G. Xue, J. Chen and Y. Lu. "Preparation of a conducting polymer/ferromagnet composite film by anodic-oxidation method,' Synth. Met., vol. 123, pp. 17-20, 2001.
 - [69] J. Liu and M.X. Wan "Composites of polypyrrole with conducting and ferromagnetic behaviors," J. Polym. Sci., vol. 38, pp. 2734-2739, 2000.
 - [70] J.C. Aphesteguy, P.G. Bercoff and S.E. Jacobo "Preparation of magnetic and conductive Ni-Gd ferrite- polyaniline composite," Phys. Conden. Matt., vol. 398, pp. 200-203, 2007.
 - [71] N.A. Zaidi, S.R. Giblin, I. Terry and A.P. Monkman, "Room temperature magnetic order in an organic magnet derived from polyaniline," Polym, vol. 45, pp. 5683-5689, 2004.
 - [72] J.B. Gosk, B.I. Kulszewicz and A. Twardowski "Magnetic properties of polyaniline doped with FeCl₃," Synth. Met., vol. 156 pp. 773-778, 2006.
 - D.C. Trivedi, "Observation of ferromagnetism in polyaniline," Synth. Met., vol. 121, pp. 1780-1781, 2001.
 - M.L. Billas, A. Chatelain and W.A. Heer, "Magnetism from the atom to the bulk in iron, cobalt and nickel clusters," Science, vol. 265, pp. 1682-1684, 1994.
 - [75] Y. Zhang, C. Zhu and J. Kan, "Synthesis and characterization of ferromagnetic polyaniline with conductivity in an applied magnetic field," J. Appl. Poly., Science, vol. 109, pp. 3024-3029, 2008
 - T.K. Das and S. Prusty, "Review on Conducting Polymers and Their Applications," Polym. Plast. Tech. Engg., vol. 51, pp. 1487-1500, 2012.
 - Q. Chang, "Nonlinear optical properties of conducting polymers," Synth. Met., vol. 43, pp. 3213-3216, 1991.
 - K. Yoshino, K. Tada, K. Yoshimoto, M. Yoshida, T. Kawai, H. Araki, M. Hamaguchi and Z. Anvar. "Electrical and optical properties of molecularly doped conducting polymers," Synth. Met., vol. 78, pp. 301-312, 1996.
 - D.B. Tanner, G.L. Doll, A.M. Rao, P.C. Eklund, G.A. Arbuckle and A.G. MacDiarmid, "Optical properties of potassium-doped polyacetylene," Synth. Met., vol. 141, pp. 75-79, 2004.
 - A. Fujii, R. Hidayat, T. Sonoda, T. Fujisawa, M. Ozaki, Z.V. Vardeny, M. Teraguchi, T. Masuda and K. Yoshino, "Optical properties of disubstituted polyacetylene," thin films, vol. 116, pp. 95-99, 2001.
 - G. Piao, S. Kaneko, I. Higuchi, K. Akagi, H. Shirakawa and M. Kyotani, "Synthesis and properties of helical polyacetylene," Synth. Met., vol. 101, pp. 94-95, 1999.
 - treatment on the electrical and optical properties of indium tin



- pp. 5508-5511, 2009.
- [83] A.B. Sulong, M.I. Ramli, S.L. Hau, J. Sahari, N. Muhamad and H. "Rheological and mechanical properties of carbon Suherman, nanotube/Graphite/SS316L/polypropylene nanocomposite for a conductive polymer composite," Compos., vol. 50, pp. 54-61, 2013.
- "Anisotropic [84] M. Machado, M.A. Masse and F.E. Karasz. mechanical properties of uniaxially oriented electrically conducting poly(*p*-phenylene vinylene)," Polym., vol. 30, pp. 1992-1996, 1989. [85] N. Somanathan and G. Wegner. "Mechanical properties of
- conducting poly (3-cyclohexyl thiophene) films," Polym., vol. 37, pp. 1891-1895, 1996.
- [86] E. Sgreccia, M. Khadhraoui, C. Bonis, S. Licoccia, M.L.D. Vona and P. Knauth. "Mechanical properties of hybrid proton conducting polymer blends based on sulfonated polyetheretherketones," Sci. Direc., vol. 178, pp. 667-670, 2008.
- [87] T.H. Ting, Y.N. Jau and R.P. Yu, "Microwave absorbing properties of polyaniline/multi-walled carbon nanotube composites with various polyaniline contents," Appl. Surf. Sci., vol. 258, pp. 3184-3190, 2012.
- [88] P.S. Wai, T. Masato and W. Jiro, "Microwave absorption behaviors of polyaniline nanocomposites containing TiO2 nanoparticles,' Curr. Appl. Phys., vol. 8, pp. 391-394, 2008.
- [89] P.S. Wai, H. Tetsuo and M.H. Abdullah, "Applications of polyaniline doubly doped with p-toluene sulphonic acid and acid dichloroacetic as microwave absorbing and shielding materials," Mat. Chem. Phys., vol. 104, pp. 327-335,
- [90] J. Zhu, S. Wei, L. Zhang, Y. Mao, J. Ryu A.B. Karki, D.P. Young and Z. Guo, "Polyaniline-tungsten oxide metacomposites with tunable electronic properties," J. Mat. Chem., vol. 21, pp. 342-348, 2011.
- [91] Q. Guo, K. Du, X. Guo and F. Wang, "Electrochemical impedance spectroscope analysis of microwave absorbing coatings on magnesium alloy in 3.5 wt.% NaCl solution," Electrochem Act., vol. 98, pp. 190-198, 2013.
- [92] S.H. Hosseini and M. Sadeghi, "Investigation of microwave absorbing properties for magnetic nanofiber of polystyrene polyvinylpyrrolidone," Curr. Appl. Phys., vol. 14, pp. 928-931, 2014.
- [93] C. Xu, L. Fang, Q. Huang, B. Yin, H. Ruan and D. Li. "Preparation and surface wettability of TiO nanorod films modified with triethoxyoctylsilane," Thin Sol. Film., vol. 531, pp. 255-260, 2013. [94] T. Darmanin and F. Guittard "Wettability of poly (3-alkyl-3,4-
- propylenedioxythiophene) fibrous structures forming nanoporous, microporous or micro/nanostructured networks," Mat. Chem. Phys., vol. 146, pp. 6-11, 2014.
- [95] P. Lin, F. Yan and H.L.W. Chan, "Improvement of the Tunable Wettability Property of Poly(3-alkylthiophene) Films," Langm., vol. 25, pp. 7465-7470, 2009.
- [96] K.S. Teh, Y. Takahashi, Z. Yao and Y.W. Lu. "Influence of redoxinduced restructuring of polypyrrole on its surface morphology and wettability," Sens. Act. A, vol. 155, pp. 113-119, 2009.
- [97] F.G.B. San and I.I. Gulsac, "Effect of surface wettability of polymer composite bipolar plates on polymer electrolyte membrane fuel cell performances," Inter. J. Hyd. Energ., vol. 38, pp. 4089-4098, 2013
- [98] Z. Zhu, G.C. Wang, M.Q. Sun, X.W. Li and C.Z. Li, "Fabrication and electrochemical characterization of polyaniline nanorods modified with sulfonated carbon nanotubes for supercapacitor applications," Electroch. Act., vol. 56, pp. 1366-1372, 2011.
- [99] J. Jang, J. Bae, M. Choi and S.H. Yoon, "Fabrication and Characterization of Polyaniline Coated Carbon Nanofiber for supercapacitors," Carbon, vol. 43, pp. 2730-2736, 2005.
- [100] J.H. Park, J.M. Ko, O.O. Park and D.W. Kim, "Preparation and electrochemical properties of polypyrrole/graphite fiber composite electrode for Supercapacitor application," J. Power Source., vol. 105, pp. 20-25, 2002.
- [101] J.Y. Kim and I.J. Chung, "An All-Solid-State Electrochemical Supercapacitor Based on Poly 3-(4-fluorophenylthiophene) Composite Electrodes," J. Electrochem. Soc., vol. 149, pp. 1376-1380, 2002
- [102] J. Xu, Y. Yang, J. Yu and Y. Jiang, "Ordered conducting polymer multilayer films and its application for hole injection layers in organic light-emitting devices," Appl. Surf. Sci., vol. 255, pp. 4329-4333, 2009.

- oxide/conducting polymer electrodes," Thin Sol. Film., vol. 517, [103]R.H. Partridge, "Electroluminescence from polyvinylcarbazole films: Electroluminescence using higher work function cathodes, Polymer, vol. 24, pp. 755-762, 1983.
 - [104]D. Braun and A.J. Heeger, "Visible light emission from semiconducting polymer diodes, vol. 58, pp. 1982-1984, 1991.
 - [105] A.R. Brown, D.D.C. Bradley, P.L. Burns, J.H. Burroughes, R.H. Friend, N. Greenham, A.B. Holmes and A. Kraft. "Poly(pphenylenevinylene) light-emitting diodes: Enhanced electroluminescent efficiency through charge carrier confinement," Appl. Phys. Lett., vol. 61, pp. 2793-2795, 1992.
 - [106] J.H. Burroughes, D.D.C.Bradley, A.R. Brown, R.N. Marks, K. Mackay and Friend RH, "Light emitting diodes based on conjugated polymers," Nature, vol. 347, pp. 539-541, 1990.
 - [107] Braun D, Heeger AJ and Kroemer H, "Improved efficiency in semiconducting polymer light emitting diodes," J. Elect. Mater., vol. 20, pp. 945-948, 1991.
 - [108] S.W. Heo, K.W. Song, M.H. Choi, T.H. Sung and D.K. Moon, "Patternable solution process for fabrication of flexible polymer solar cells using PDMS," Solar Energy Mater. Solar Cell., vol. 95, pp. 3564-3572, 2011.
 - [109] C. Liang, Y. Wang D. Li, X. Ji, F. Zhang and Z. He, "Modeling and simulation of bulk hetero-junction polymer solar cells," Solar Energy Mater. Solar Cell., vol. 127, pp. 67-86, 2014
 - [110] X. Huang, Z. Zhai, J. Yuan, J. Peng, T. Yang, H.Q. Wang and W. Ma, "A facile approach to fabricate solution-processable metal oxides for interfacial layer in polymer solar cells," Organ electr., vol. 15, pp. 1235-1243, 2014.
 - [111] G. Li, C.W. Chu, V. Shrotriya, V.J. Huang and Y. Yang. "Efficient inverted polymer solar cells," Appl. Phys. Lett., vol. 88, pp. 253503-253503, 2006.
 - [112] W. Yu, L. Shen, Y. Long, P. Shen, W. Guo, W. Chen and S. Ruan, "Highly efficient and high transmittance semitransparent polymer solar cells with one-dimensional photonic crystals as distributed Bragg reflectors," Organ. Electr., vol. 15, pp. 470-477, 2014.
 - [113] S. Grigorian, D. Tranchida, D. Ksenzov, F S.chäfers, H. Schönherr and U. Pietsch, "Structural and morphological changes of P3HT films in the planar geometry of an OFET device under an applied electric field," Europ. Poly. Journ., vol. 47, pp. 2189-2196, 2011.
 - [114]H.S. Majumdara, A. Bolognesib and A.J.Pala "Conductance switching and data-storage in oriented polymer-based devices: impedance characteristics," Thin solid films, vol. 446, pp.296-300, 2004.
 - [115]K. Hiraoka, Y. Kusumoto, I. Ikezoe, H. Kajii and Y. Ohmori, "Properties of polymer light-emitting transistors with Ag-nanowire source/drain electrodes fabricated on polymer substrate," Thin Solid films, vol. 554, pp.184-188, 2014.
 - [116]K. Gurunathan, A.V. Murugan, R. Marimuthu, U.P. Mulik, and D.P. Amalnerkar, "Electrochemically synthesised conducting polymeric materials for applications towards technology in electronics, optoelectronics and energy storage devices," Mater. Chem. Phys., vol. 61, pp. 173-191, 1999.
 - [117] Z. Du, S. Zhang, T. Jiang, X. Wu, L. Zhang and H. Fang, "Facile synthesis of SnO₂ nanocrystals coated conducting polymer nanowires for enhanced lithium storage," J. Power Source, vol. 219, pp. 199-203, 2012
 - [118] A.K. Wanekaya, M.A. Bangar, M. Yun, W. Chen, N.V. Myung and A. Mulchandani, "Field-Effect Transistors Based on Single Nanowires of Conducting Polymers," J. Phys. Chem., vol. 111, pp. 5218-5221, 2007.
 - [119] M.E.H. Amrani, M.S. Ibrahim and K.C. Persaud, "Synthesis, chemical characterisation and multi frequency measurements of poly N-(2-pyridyl) pyrrole for sensing volatile chemicals," Mater. Sci. Eng., vol. 1, pp. 17-22, 1993.
 - [120]S. Badhulika, N.V. Myung and A. Mulchandani, "Conducting polymer coated single-walled carbon nanotube gas sensors for the detection of volatile organic compounds," Talanta, vol. 123, pp. 109-114, 2014.
 - [121] J. Xu, Y. Jiang, Y. Yang and J. Yu, "Self-assembly of conducting polymer nanowires at air-water interface and its application for gas sensors," Mater. Sci. Engg. B, vol. 157, pp. 87-92, 2009.
 - [122] S.A. Waghulev, S.M. Yenorkar, S.S. Yawale and S.P. Yawale, "Application of chemically synthesized conducting polymerpolypyrrole as a carbon dioxide gas sensor," Sens. Actuat. B, vol. 128, pp. 366-373, 2008.
 - [123]J.S. Doa and S.H. Wang, "On the sensitivity of conductimetric acetone gas sensor based on polypyrrole and polyaniline conducting polymers," Sens. Actuat. B, vol. 185, pp. 39-46, 2013.



- [124] M. Parmar, R. Bhatia, V. Prasad and K. Rajanna, "Ethanol sensing using CuO/MWNT thin film, Sens. Actuat. B, vol. 158, pp. 229-
- [125] S. Singh, A. Singh, B.C. Yadav, P. Tandon, S. Kumar, R.R. Yadav, S.I. Pomogailo, G.I. Dzhardimalieva and A.D. Pomogailo, "Frontal polymerization of acrylamide complex with nanostructured ZnS and PbS: their characterizations and sensing applications," Sens. Actuat. B, vol. 207, pp. 460-469, 2015.
- [126] S. Singh, B.C. Yadav, P. Tandon, M. Singh, A. Shukla, G.I. Dzhardimalieva, S.I. Pomogailo, N.D. Pomogailo and A.D. "Polymer-assisted synthesis of metallopolymer Pomogailo. nanocomposites and their applications in liquefied petroleum gas sensing at room temperature," Sens. Actuat. B, vol. 166, pp. 281-291, 2012.
- [127] S. Singh, M. Singh, B.C. Yadav, P. Tandon, S.I. Pomogailo, G.I. Dzhardimalieva and A.D. Pomogailo, "Experimental investigations on liquefied petroleum gas sensing of Cd(NO₃)₂.(AAm)₄.2H₂O and CdS/polyacrylamide synthesized via frontal polymerization," Sens. Actuat. B, vol. 160, pp. 826-834, 2011.
- [128] D.A. Pomogailo, S. Singh, M. Singh, B.C. Yadav, P. Tandon, S.I. Pomogailo, G.I. Dzhardimalieva and K.A. Kydralieva, "Polymer Matrix Nanocomposite Gas Sensing Materials, Inorg. Mater., vol. 50, pp. 296-305, 2014.
- [129] A.K. Jaiswal, S. Singh, A. Singh, R.R. Yadav, P. Tandon and B.C. Yadav, "Fabrication of Cu/Pd bimetallic nanostructures with high gas sorption ability towards development of LPG sensor," Materials Chemistry and Physics, vol. 154, pp. 16-21, 2015.
- [130] P.T. Patil, R. S. Anwane and S. B. Kondawar, "Development of electrospun polyaniline/ZnO composite nanofibers for LPG sensing," Procedia Materials Sci., vol. 10, pp. 195 – 204, 2015.
- [131]B.D. Mehrotra, R. Singhal, A. Chaubey, S.K. Sharma and A. Kumar, "Recent trends in biosensors," Curr. Appl. Phys., vol. 5, pp. 92-97, 2005.
- [132]B. Adhikari and S. Majumdar, "Polymer in sensor applications," Prog. Polym. Sci., vol. 29, pp. 699-766, 2004.
- electron transfer: an approach for electrochemical biosensor with higher selectivity and sensitivity," J. Braz. Chem. Soc., vol. 14, pp. 230-243, 2003.
- [134]M. Umana and J. Waller, "Protein modified electrodes: The glucose/oxidase/polypyrrole system," Anal. Chem., vol. 58, pp. 2979-2983, 1986.
- [135] R. Srivastava and B.C. Yadav, "Nanostructured ZnO, ZnO-TiO2 and $ZnO\text{-}Nb_2O_5$ as solid state humidity sensor," Adv. Mater. Lett., vol. 3, pp. 197-203, 2012.
- [136]B.C. Yadav, R. Singh and S. Singh, "Investigations on humidity sensing of nanostructured tin oxide synthesized mechanochemical method," Journal of Experimental Nanoscience, vol. 45, pp. 1-14, 2011.
- [137] B.C. Yadav, R. Srivastava, C.D. Dwivedi and P. Pramanik, "Synthesis of nanosized ZnO using drop wise method and its performance as moisture sensor, Sens. Actuat. A, vol. 153, pp. 137-141, 2009.
- [138] B.C. Yadav, R. Srivastava, C.D. Dwivedi and P. Pramanik, "Moisture sensor based ZnO nanomaterial synthesized through oxalate route," Sens. Actuat. B, vol. 131, pp. 216-222, 2008.
- [139] B.C. Yadav, R. Srivastava and C.D. Dwivedi, "Synthesis and characterization of ZnO-TiO₂ nano-composite and its application as humidity sensor," Philosop. Magaz., vol. 88, pp. 1113-1124, 2008.
- [140] B.C. Yadav, P. Sharma, K. Srivastava and A.K. Yadav, "Synthesis of Antimony Doped Tin Oxide and its use as Electrical Humidity Sensor," Sens. Transd. Journ., vol. 92, pp. 99-107, 2008.
- [141] B.C. Yadav, R.C. Yadav, S. Singh, P.K. Dwivedi, H. Ryu and S. Kang, "Nanostructured cobalt oxide and cobalt titanate thin films as optical humidity sensor: a new approach," Optic. Laser Tech., vol. 49, pp. 68-74, 2013.
- [142] N. Verma, S. Singh and B.C. Yadav, "Experimental investigations on barium titanate nanocomposite thin films as an opto-electronic humidity sensor," Journal of Experimental Nanoscience, vol. 9, pp. 1-9, 2012.
- [143] B.C. Yadav, N. Verma and S. Singh, "Nanocrystalline SnO2-TiO2 thin film deposited on base of equilateral prism as an optoelectronic humidity sensor," Optic. Laser Tech., vol. 44, pp. 1681-
- [144] B.C. Yadav, R.C. Yadav and P.K. Dwivedi, "Sol-gel processed (Mg-Zn-Ti) oxide nano-composite film deposited on Prism base as

- an Opto-Electronic Humidity Sensor," Sens. Actuat. B, vol. 148, pp. 413-419, 2010.
- [145]S. Jain, S. Chakane, A.B. Samui, V.N. Krishnamurthy and S.V. Bhoraskar, "Humidity sensing with weak acid-doped polyaniline and its composites, Sens. Actuat. B, vol. 96, pp. 124-129, 2003.
- [146] J.H. Choa, B.Y. Joon, J.S. Kimb, S.O. Sohna, D.D. Lee and J.S. Huha, "Sensing behaviors of polypyrrole sensor under humidity condition," Sens. Actuat. B, vol. 108, pp. 389-392, 2005.
- [147] N. Parvatikar, S. Jain, S. Khasima, M. Revansiddappa, S.V. Bhoraskar and M.V.N. Prasad, "Electrical and humidity sensing properties of polyaniline/WO3 composites," Sens. Actuat. B, vol. 114, pp. 599-603, 2006.
- [148] M.V. Kulkarni, A.K. Viswanath and P.K. Khanna, "Synthesis and humidity sensing properties of conducting poly (N-methyl aniline) doped with different acids," Sens. Actuat. B, vol. 115, pp. 140-149,
- [149]F.W. Zenga, X.X. Liu, D. Diamond and K.T. Lau, "Humidity sensors based on polyaniline nanofibres," Sens. Actuat. B, vol. 143, pp. 530-534, 2010.
- [150]S. Sathiyanarayanan, S.S. Azim and G. Venkatachari, "A new corrosion protection coating with polyaniline-TiO2 composite for steel," Electroch. Acta, vol. 52, pp. 2068-2074, 2007.
- [151]N. Plesu, G. Ilia, A. Pascariu and G. Vlase, "Preparation, degradation of polyaniline doped with organic phosphorus acids and corrosion essays of polyaniline-acrylic blends," Synth. Met., vol. 156, pp. 230-238, 2006.
- [152] K. Gurunathan, D.P. Amalnerker and D.C. Trivedi, "Synthesis and characterization of conducting polymer composite (PANI/TiO2) for cathode material in rechargeable battery," Mater. Lett., vol. 57, pp. 1642-1648, 2003.
- [153] J.C. Xu, W.M. Liu and H.L. Li, "Titanium dioxide doped polyaniline," Mater. Sci. Eng., vol. 25, pp. 444-447, 2005. [154] L. Zhang, P. Liu and Z. Su, "Preparation of PANI-TiO₂
- nanocomposites and their solid-phase photocatalytic degradation," Polym. Degrad. Stab., vol. 91, pp. 2213-2219, 2006.
- [133] R.S. Freire, C.A. Pessoa, L.D. Mello and L.T. Kubota, "Direct [155] H.N.T. Le, B. Garcia, C. Deslouis and Q.L. Xuan, "Corrosion protection and conducting polymers: polypyrrole films on iron,' Electroch. Acta, vol. 46, pp. 4259-4272, 2001.
 - [156] A.M. Fenelon and C.B. Breslin, "The electrochemical synthesis of polypyrrole at a copper electrode: corrosion protection properties," Electroch. Acta, vol. 47, pp. 4467-4476, 2007.
 - [157] I. Sultana, M.M. Rahman, J. Wang, C. Wang, G.G. Wallace and H.K. Liu, "All-polymer battery system based on Polypyrrole /para (toluene sulfonic acid) and polypyrrole /indigo carmine free standing films," Electroch. Acta, vol. 83, pp. 209-215, 2012
 - [158] Y.S. Zhu, X.J. Wang, Y.Y. Hou, X.W. Gao, L.L. Liua, Y.P. Wua and M. Shimizu, "A new single-ion polymer electrolyte based on polyvinyl alcohol for lithium ion batteries," Electroch. Acta, vol. 87, pp. 113-118, 2013.
 - [159] A. Lewandowski, A.S. Mocek and L. Waliszewski, conducting polymer electrolyte based on ionic liquid for lithium and lithium-ion batteries," Electroch. Acta, vol. 92, pp. 404-411,
 - [160] A.S. Samsudina, H.M. Lai and M.I.N. Isa, "Biopolymer Materials Based Carboxymethyl Cellulose as a Proton Conducting Biopolymer Electrolyte for Application in Rechargeable Proton Battery," Electroch. Acta, vol. 129, pp. 1-13, 2014.
 - [161] N.D. Trinh, M. Saulnier, M.D. Lepage and S.B. Schougaard, "Conductive polymer film supporting $LiFePO_4$ as composite cathode for lithium ion batteries," J. Power Source, vol. 221, pp. 284-289, 2013.
 - [162] A. Guerfi, J. Trottier, I. Boyano, I.D. Meatza, J.A. Blazquez, S. Brewer, K.S. Ryder, A. Vijh and K. Zaghib, "High cycling stability of zinc-anode/conducting polymer rechargeable battery with nonaqueous electrolyte," J. Power Source, vol. 248, pp. 1099-1104, 2014.
 - [163]L. Duan, J. Lu, W. Liu, P. Huang, W. Wang and Z. Liu, "Fabrication of conductive polymer-coated sulfur composite cathode materials based on layer-by-layer assembly for rechargeable lithium-sulphur batteries," Colloids Surf. A, vol. 414, pp. 98-103, 2012.
 - [164] Y. Xuan, M. Sandberg, M. Berggren and X. Crispin, "An allpolymer-air PEDOT battery," Org. Electr., vol. 13, pp. 632-637, 2012. [165] P. Somani, A.B. Mandale and S. Radhakrishnan, "Study and
 - Development of Conducting Polymer-based Electrochromic Display Devices," Acta Materil., vol. 48, pp. 2859-2871, 2000.



- [166]O.W. Jensen, S.S. Desai, R.L. Shepherd, P.C. Innis, B.W. Jensen, M. Forsyth, G.G. Wallace and D.R. MacFarlane, "Ion effects in actuator," Sens. Actuat. A, vol. 194, pp. 149-159, 2013. REDOX cycling of conducting polymer based electrochromic [186]G. Han and G. Shi, "Conducting polymer electrochemical actuator
- materials," Electroch. Commun., vol. 12, pp. 1505-1508, 2010. [167]S. Tarkuc, E. Sahmetlioglu, C. Tanyeli, I.M. Akhmedov and L. Toppare, "A soluble conducting polymer: 1-Phenyl-2,5-di(2thienyl)-1H-pyrrole and its electrochromic application," Electroch. Acta, vol. 51, pp. 5412-5419, 2006.
- [168] P. Camurlu, A. Cirpan and L. Toppare, "Dual type complementary colored polymer electrochromic devices utilized by 3-ester substituted thiophenes," J. Electroanal. Chem., vol. 572, pp. 61-65, 2004.
- [169] J. Padilla, V. Seshadri, T.F. Otero and G.A. Sotzing, "Electrochemical study of dual conjugated polymer electrochromic devices," J. Electroanal. Chem., vol. 609, pp. 75-84, 2007.
- [170] A.S. Shaplov, D.O. Ponkratov, P.H. Aubert, E.I. Lozinskaya, C. Plesse, A. Maziz, P.S. Vlasov, F. Vidal and Y.S. Vygodskii, "Truly solid state electrochromic devices constructed from polymeric ionic liquids as solid electrolytes and electrodes formulated by vapour phase polymerization of 3,4-ethylenedioxythiophene," Polymer, vol. 12, pp. 1-12, 2014.
- [171]B. Yigitsoy, S. Varis, C. Tanyeli, I.M. Akhmedov and L. Toppare, "A soluble conducting polymer of 2,5-di(thiophen-2-yl)-1-p-tolyl-1H-pyrrole and its electrochromic device," Thin Sol. Film, vol. 515, pp. 3898-3904, 2007.
- [172]S. Sindhu, K.N. Rao, S. Ahuja, A. Kumar and E.S.R. Gopal, 'Spectral and optical performance of electrochromic poly(3,4ethylenedioxythiophene) (PEDOT) deposited on transparent conducting oxide coated glass and polymer substrates," Mater. Sci. Engg., vol. 132, pp. 39-42, 2006.
- [173] A. Arslan, O. Turkarslan, C. Tanyeli, I.M. Akhmedov and L. Toppare, "Electrochromic properties of a soluble conducting Poly(1-(4-fluorophenyl)-2,5-di(thiophen-2-yl)-1Hpyrrole)," Mater. Chem. Phys., vol. 104, pp. 410-416, 2007.
- [174] L.J. Maa, Y.X. Li, X.F. Yu, Q.B. Yang and C.H. Noh, "Fabricating red-blue-switching dual polymer electrochromic devices using room temperature ionic liquid," Solar Energy Mater. Solar Cell, vol. 93, pp. 564-570, 2009.
- [175] K.Y. Shen, C.W. Hua, L.C. Chang and K.C. Ho, "A complementary electrochromic device based on carbon nanotubes/conducting polymers," Solar Energy Mater. Solar Cell, vol. 98, pp. 294-299, 2012.
- [176] P.V. Wright, T.C.P. Wong, B. Chambers and A.P. Anderson, Electrical characteristics of polypyrrole composites at microwave frequencies," Adv. Mater. Opt. Electron, vol. 4, pp. 253-263, 1994. A.M. Gama, M.C. Rezende and C.C. Dantas, "Dependence of microwave absorption properties on ferrite volume fraction in MnZn ferrite/rubber radar absorbing materials," J. Magnetism Magnet. Mater., vol. 323, pp. 2782-2785, 2011.
- [177] K.K. Gupta, S.M. Abbas, T.H. Goswami and A.C. Abhyankar, 'Microwave absorption in X and Ku band frequency of cotton fabric coated with Ni-Zn ferrite and carbon formulation in polyurethane matrix," J. Magnetism Magnet. Mater., vol. 362, pp. 216-225, 2014.
- [178] S.W. Phang, M. Tadokoro, J. Watanabe and N. Kuramoto, "Microwave absorption behaviours of polyaniline nanocomposites containing TiO₂ nanoparticles," Current Appl. Phys., vol. 8, pp. 391-394, 2008
- [179] K. Yamato and K. Kaneto, "Tubular linear actuators using conducting polymer, polypyrrole," Analyt. Chimic. Acta, vol. 568, pp. 133-137, 2006.
- [180] C. Plesse, F. Vidal, H. Randriamahazaka, D. Teyssie and C. "Synthesis and characterization of conducting Chevro, interpenetrating polymer networks for new actuators," Polymer, vol. 46, pp. 7771-7778, 2005.
- [181] A. Punning, M. Kruusmaa and A. Aabloo, "A self-sensing ion conducting polymer metal composite actuator," Sens. Actuat. A, vol. 136, pp. 656-664, 2007.
- [182] H. Okuzaki, K. Hosaka, H. Suzuki and T. Ito, "Effect of temperature on humido-sensitive conducting polymer actuators,' Sens. Actuat. A, vol. 157, pp. 96-99, 2010.
- [183]P. Du, X. Lin and X. Zhang, "A multilayer bending model for conducting polymer actuators," Sens. Actuat. A, vol. 163, pp. 240-246, 2010.
- [184] B. Gaihre, S. Ashraf, G.M. Spinks, P.C. Innis and G.G. Wallace, "Comparative displacement study of bilayer actuators comprising of conducting polymers, fabricated from polypyrrole, poly(3,4ethylenedioxythiophene) or poly(3,4-propylenedioxythiophene)," Sens. Actuat. A, vol. 193, pp. 48-53, 2013.

- made of high-strength three layered composite films of polythiophene and polypyrrole," Sens. Actuat. A, vol. 99, pp. 525-
- [187] U.L. Zainudeen, M.A. Careem and S. Skaarup, "PEDOT and PPy conducting polymer bilayer and trilayer actuators," Sens. Actuators A, vol. 134, pp. 467-470, 2008.
- [188] E.W.H. Jager, N. Masurkar, N.F. Nworah, B. Gaihre, G. Alici and G.M. Spinks, "Patterning and electrical interfacing of individually controllable conducting polymer microactuators," Sens. Actuators A, vol. 183, pp. 283-289, 2013.